

Read these guidelines carefully before mounting the AGI 407 and AGI 410 wall boxes.



## **CAUTION**

The DEIF warranty will be lost for products that are damaged because incorrect tools are used for mounting, or because of excessive tightening of the terminals and screws.



## **DANGER!**

Do not open the wall box if a power supply is connected.

To open the wall box, remove the screws (marked with blue arrows in Figure 1).

To mount the buzzer, punch out the holes in the front plate (marked with blue in Figure 2).

If the cable comes from below the wall box, use the punch-out hole in the bottom (marked with red in Figure 2).

Figure 1 Front plate bottom screws

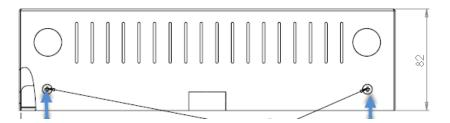
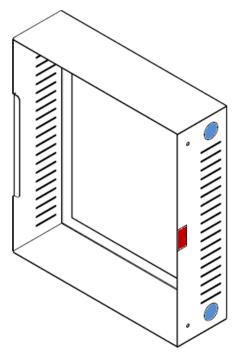


Figure 2 Front plate punch-out holes

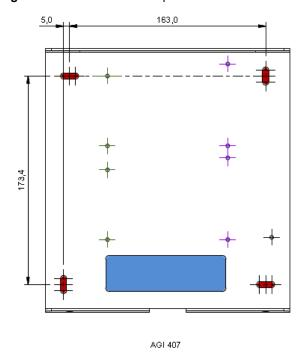


Mount the back plate using suitable screws in the holes marked with red in Figures 3 and 4.

If the cables come from the wall, use the back plate cable entry (marked with blue in Figures 3 and 4).

When the mounting is complete, put the front plate onto the back plate. Screw in the bottom screws (see Figure 1) using a PZ-2 screwdriver, torque 4.5 N·m.

Figure 3 AGI 407 back plate



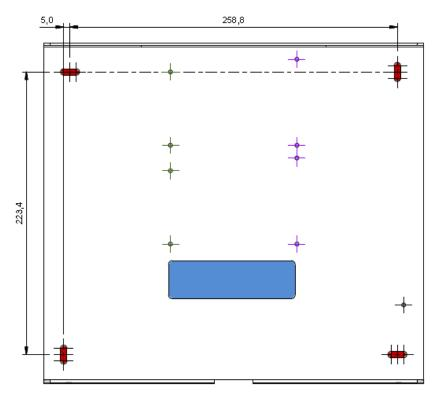
© Copyright DEIF A/S 2018. All rights reserved.

DEIF A/S reserves the right to change any of the contents of this document without prior notice. The English version of this document always contains the most recent and up-to-date information about the product. DEIF does not take responsibility for the accuracy of translations, and translations might not be updated at the same time as the English document. If there is a discrepancy, the English version prevails.

To mount NANO modules, use the bolts marked with green in Figures 3 and 4. Secure the modules with the nuts that come with the wallbox, torque 1.3 N·m.

To mount POE modules, use the bolts marked with purple in Figures 3 and 4. Secure the modules with the nuts that come with the wallbox, torque 1.3  $N \cdot m$ .

Figure 4 AGI 410 back plate



AGI 410

DEIF A/S, Frisenborgvej 33, 7800 Skive, Denmark Tel. +45 96149614, info@deif.com, www.deif.com